

Evolutional high speed scanning with TDI technology Bidirectional scanning operation is supported

High speed readout

86.4 m/min. Detection area

221

Horizontal spatial resolution

4608 pixels

X-ray TDI camera is useful for in-line applications requiring high-speed operation, high sensitivity and high resolution with wide area.

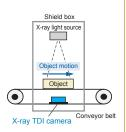
C12300-321 is drastically improved the line speed up to 86.4 m/min. With bidirectional scanning operation, it enables to capture the objects effectively and improves the machine cycle time.

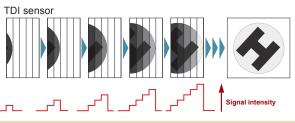
Features

- High speed readout (20 kHz)
- Bidirectional scanning operation
- Improving radiation hardness
- High S/N ratio with 12 bit output
- Camera Link interface (Base configuration)
- Single power supply (+15 V) operation
- Real time dark current / shading correction function
- Frame readout mode for easy installation alignment

TDI technology

Time Delay Integration is a technology of scanning in which a frame transfer device produces a continuous video image of a moving object by means of a stack of linear arrays aligned with and synchronized to the motion of the object to be imaged in such a way that, as the image moves from one line to the next, the integrated charge moves along with it, providing higher resolution at lower light levels than is possible with a line-scan camera.





Printed circuit board (PCB) inspection

Surface-mounted component inspection

Battery inspection

High-resolution in-line non-destructive inspection




High resolution, High speed camera with a Large field of view for In-line 100 % X-ray inspection

High speed readout Large field of view High resolution

High sensitivity

TDI technology offers all four simultaneously.



SPECIFICATIONS

Type number		C12300-321
Scintillator		Csl Scintillator
Window		FOS (Fiber optic plate with scintillator)
Effective X-ray tube voltage range		Approx. 25 kV to 130 kV *1
CCD pixel size		48 μm × 48 μm
Number of pixels		4608 (H) × 150 (V)
X-ray sensitive area		221.1 mm (H) × 7.2 mm (V)
Line speed		0.576 m/min to 57.6 m/min
TDI line rate	1 × 1	Max. 20.0 kHz (57.6 m/min)
	Binning 2 × 2	Max. 15.0 kHz (86.4 m/min)
CCD pixel clock		10.0 MHz
A/D converter		12 bit
Digital interface		Camera Link
Interface (Camera Link)		Base Configuration
Pixel clock (Camera Link)		48 MHz
Output signals (Image data)		12 bit digital output
Power supply		DC +15 V
Power consumption		Approx. 45 VA

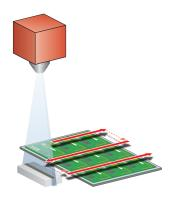
^{*1} Usable range of X-ray strength may vary depending on the tube current, the tube voltage and the distance.

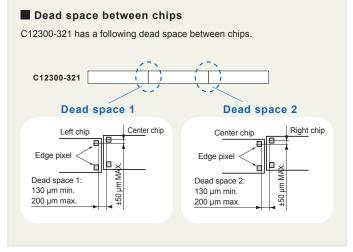
Bidirectional scanning operation is supported

C12300-321 enables for the bidirectional scanning (inverse direction scanning) operation.

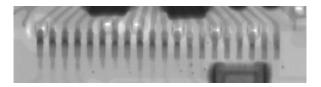
It is useful when the scanning direction is different in the same inspection system or the rescanning is needed for NG judgement.

Also the machine cycle time can be improved for large objects such as PCBs.

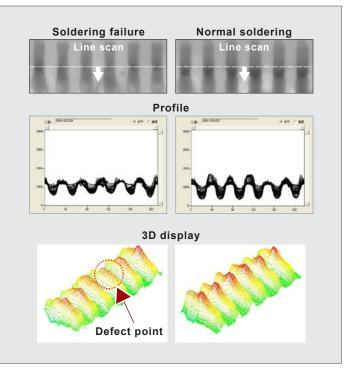




Inspection of a solder's back fillet



If the back fillet of the solder on a PCB has a defect, a connection error will occur even with small vibrations. For observation of the back fillet part, X-ray transmission technique has been applied but only with an off-line system. Our X-ray TDI camera realizes in-line inspection because it can acquire high speed profile data with high sensitivity. 3D brightness level can be displayed using software.




Lithium-ion battery inspection


In case of 2D sensor, the dimensional measurement cannot be implemented correctly because the image is distorted on the corner areas of the X-ray irradiation. The long length sample needs to be located on center of X-ray light source, so the sample has to be relocated each time. X-ray TDI camera can capture the image with no distortion by line scan method, so it is not necessary to relocate the samples and it enables the continuous inspection for long length object without stopping.




Not necessary to relocate the samples and possible to inspect the long length object with no distortion.



Possible to inspect the mismatch of rolling and measure the length of electrode with no distortion.



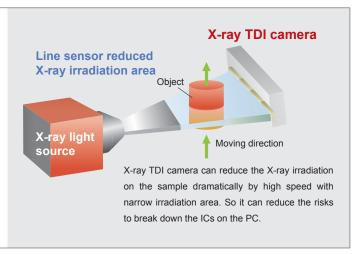
Void inspection of BGAs (Ball Grid Array)



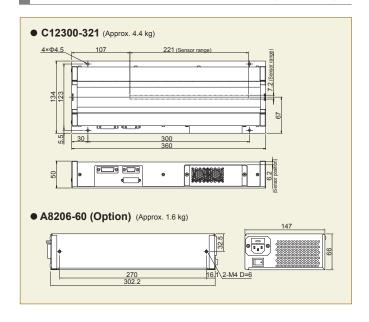
X-ray TDI camera can inspect the samples easily by high speed scan with narrow irradiate area.

S/N ratio is one of advantage and low X-ray radiation is enough to inspect the void existence.

Furthermore it contribute to make a smaller size of system by reducing a lot of X-ray irradiation.



DIMENSIONAL OUTLINES (Unit: mm)



OPTIONS

- Power supply unit : A8206-60Power cable 5 m : A13967-05
- Software API Support (Microsoft Windows): DCAM-API (http://www.dcamapi.com)

- Product and software package names noted in this documentation are trademarks or registered trademarks of their respective manufacturers.
- Subject to local technical requirements and regulations, availability of products included in this promotional material may vary. Please consult your local sales representative.
- Information furnished by HAMAMATSU is believed to be reliable. However, no responsibility is assumed for possible inaccuracies or omissions.
 Specifications and external appearance are subject to change without notice.

© 2017 Hamamatsu Photonics K.K.

HAMAMATSU PHOTONICS K.K. www.hamamatsu.com

HAMAMATSU PHOTONICS K.K., Systems Division

812 Joko-cho, Higashi-ku, Hamamatsu City, 431-3196, Japan, Telephone: (81)53-431-0124, Fax: (81)53-435-1574, E-mail: export@sys.hpk.co.jp

U.S.A.: Hamamatsu Corporation: 380 Foothill Road, Bridgewater, NJ 08807, U.S.A., Telephone: (1)908-231-0960, Fax: (1)908-231-1218 E-mail: usa@hamamatsu.com

Germany: Hamamatsu Photonics Deutschland GmbH.: Arzbergerstr. 10, D-82211 Herrsching am Ammersee, Germany, Telephone: (49)8152-375-0, Fax: (49)8152-265-8 E-mail: info@hamamatsu.de

France: Hamamatsu Photonics France S.A.R.L.: 19, Rue du Saule Trapu, Parc du Moulin de Massy, 91882 Massy Cedex, France, Telephone: (33)1 69 53 71 00, Fax: (33)1 69 53 71 10 E-mail: info@hamamatsu.fr

United Kingdom: Hamamatsu Photonics Uk Limited: 2 Howard Count, 10 Tewin Road, Welwyn Greden City, Herffordshire AJ. 718W, UK, Telephone: (44)1707-329488, Fax: (44)1707-325777 E-mail: info@hamamatsu.co.uk

North Europe: Hamamatsu Photonics Norden AB: Torshamnsgatan 35 16440 Kista, Sweden, Telephone: (46)8-509-031-00, Fax: (46)8-509-031-01 E-mail: info@hamamatsu.se

Italy: Hamamatsu Photonics (Linia) S.T.I.: Strada della Moia, 1 int. 6, 20020 Arese (Milano), Italy, Telephone: (39)02-9935-81-733, Fax: (39)02-9935-81-741 E-mail: info@hamamatsu.it info@hamamatsu.it info@hamamatsu.photonics (China) Co., Lid.: 1201 Tower B, Jiaming Center, 27 Dongsanhuan Beilu, Chaoyang District, 100020 Beijing, China, Telephone: (88)10-6586-6006, Fax: (88)10-6586-2866 E-mail: hpc@hamamatsu.com.cn

Taiwan: Hamamatsu Photonics Taiwan Co., Ltd.: 8F-3, No.158, Section2, Gongdao 5th Road, East District, Hsinchu, 300, Taiwan R.O.C. Telephone: (886)03-659-0080, Fax: (886)07-811-7238 E-mail: info@wh.hpk.co.jp